

Catering Sector Energy

Graham Purnell Tuesday 8th June 2010

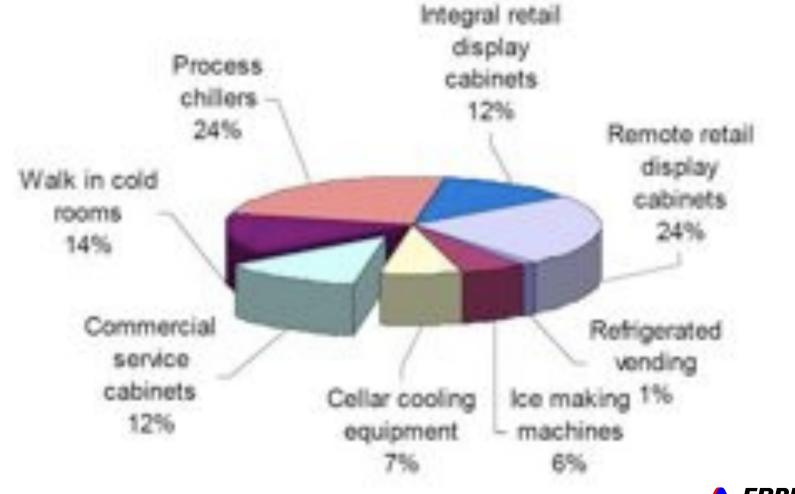


Summary

- 1. Overview of Catering Service Cabinets (CSCs).
- 2. Mapping of energy use in CSCs
- 3. Energy effects of CSC design, features and use
- 4. Case studies
- 5. What can be done
- 6. Conclusions



Commercial Refrigeration Energy



Source: Market Transformation Programme MTP 2006



Commercial Service Cabinets

- Virtually every catering outlet has CSCs.
- Over 500,000 units in the UK
 - More than 50,000 sold annually
- Mainly integral cabinets
 - Upright units 1 & 2 door
 - Under counter units of various designs
- Small bespoke market





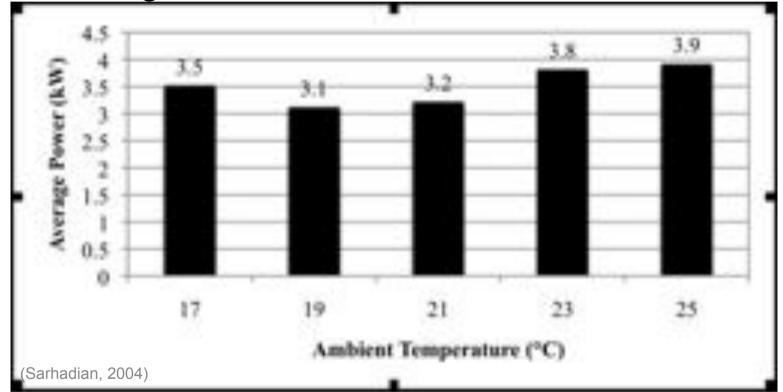
Top 10 in saving potential (GWh/y)

	Sector	Energy	Savings
1	Retail	12,700	6,300
2	Catering - kitchen refrigeration	4,000	2,000
3	Transport	4,800	1,200
4	Cold storage	900	360
5	Blast chilling-ready meals, etc	610	180
6	Blast freezing - potato products	420	130
7	Milk cooling - raw milk on farm	320	100
8	Dairy processing - milk/cheese	250	80
9	Potato cooling/storage	190	60
10	Chilling - meat carcasses	140	40

Process Engineering Research Centre

Ambient Temperature

• Catering establishment chillers and freezers



- Refrigerated vending machines
- 8°C rise in ambient ... 40% rise in energy use

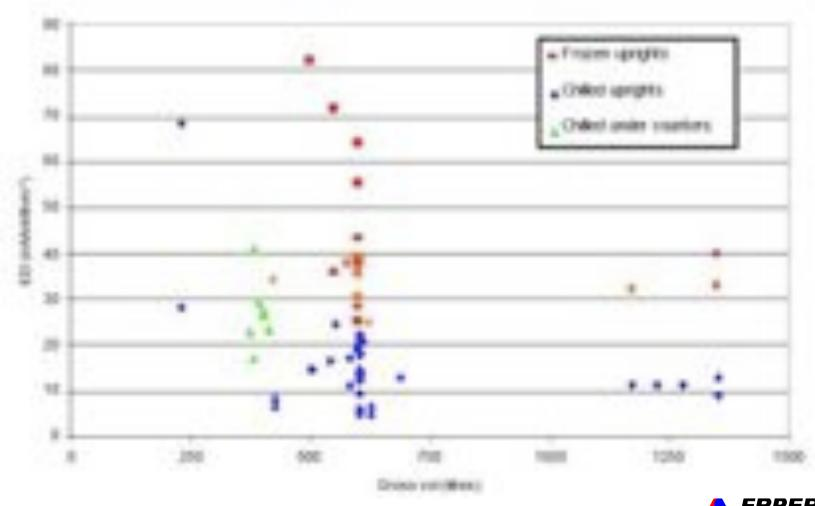


Commercial Service Cabinets

- Chilled units mean consumption 2,900 kWh per year.
- Frozen units mean consumption 5,500 kWh per year.
- Buying decision often based on capital, rather than running cost
- Energy saving features are not widespread.



Efficiency Ranges (EN441)





Design Effects (EN441)

	EEI (kWh/48h/m ³)			
	Mean	Max	Min	
Solid door (chilled)	15.24	68.74	4.85	
Chest freezer	16.26	36.53	4.47	
Glass door (chilled)	22.40	41.65	10.07	
Multi-deck (chilled)	24.31	68.92	7.85	
Glass door (frozen)	38.34	54.58	11.88	
Solid door (frozen)	39.28	82.04	24.75	
Well (frozen)	43.15	89.19	16.72	
A CONTRACTOR OF A CONTRACTOR O				

EN441 test environment at 30°C, 55% RH

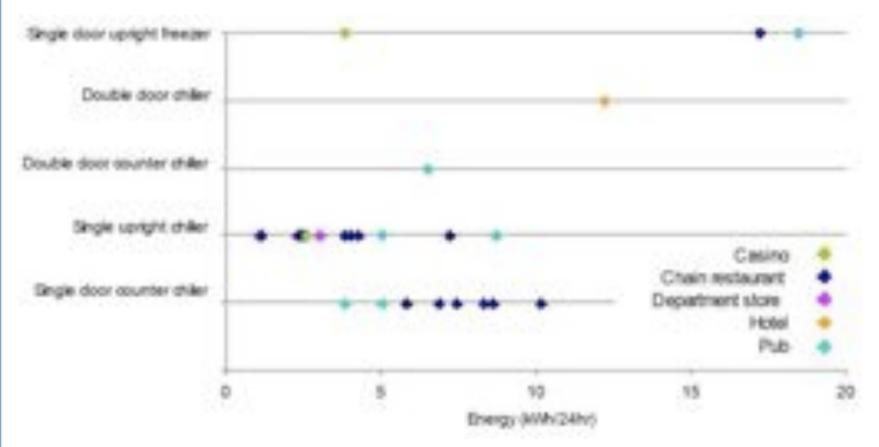


Commercial Service Cabinets

- Freezers less efficient than chillers
- Chest freezers more energy efficient but less convenient
- Large efficiency differences in all categories due to
 - Design
 - Operation
 - Use



Real Situations



EN441 mean test data for single upright chiller

- 7.6 kWh/24hr (solid door)
- 11.2 kWh/24hr (glass door) indicating EN441 test is more onerous than real situations



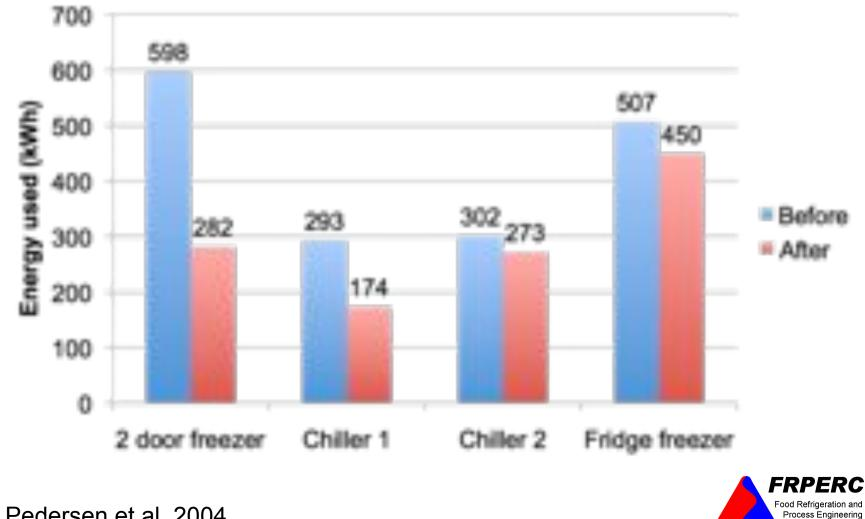
Design Improvements (1)

- Catering sector chillers and freezers
- Greatest individual gains from
 - Optimising door seals
 - DC fans
 - Re-use of waste heat
- Mean energy improvements
 - Chillers: 6.26 to 1.62 kWh/day (74%)
 - Freezers: 8.53 to 4.54 kWh/day (47%)



Pedersen et al, 2004

Design Improvements (2)



Research Centre

Pedersen et al, 2004

Energy Saving Measures for Designers (1)

- Good insulation
- Avoid thermal bridges in structure
- Reduce fan speed when food close to air temperature
- High air flows for temperature changing (improved heat transfer)
- Low air flows for storage (avoid unnecessary heating)
- High efficiency components



Energy Saving Measures for Designers (2)

Technology	Retinisle	Commonly mod in CSCs	Estimated energy saving potoutial
Saction-liquid best exclumpt	Solt-cool liquid	Yes	10%
Lapsid line solenoid	Reserved 'off-cpcle' lesses	Not standard	10% (dependent on off cycle time)
Control systems - the publics, comprover story up control	Roburnssorreny leads	Not standard	10p to 30%
lavente debra compressors	Reduction in start up lovars, off cycle lovers	760	20%
Off-cycle defined	For chilled cohinets only	Ven	3%
Discharge gas definit water evaporations	Renewed need for electrical homes	Ves	25
DC fam	Lower compy rouge	Not student. becoming more walkely word	1%
Gasket herters	Renewing inducing großet beaters. Lewer energy unger	Not standard.	1%
Improved immediate	Reduced hest load	No	28%

NB. Energy savings potential is not necessarily cumulative




Case Study: Catering Refrigeration Energy Reduction

- Small catering kitchen
 - Serving 200-300 meals/day
 - Capacity for 500 meals/day
- All refrigeration equipment monitored with plug type energy meters
- Equipment with greatest potential for energy saving selected.
- Low-cost energy saving measures carried out
- Retest



Case study: Overall Kitchen Refrigeration Energy Use





Case study: Changes

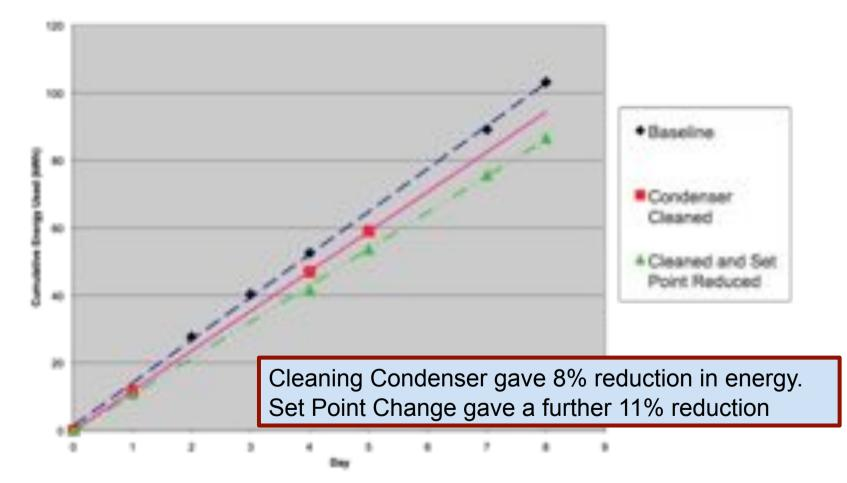
- Upright freezer using <40% of total refrigeration energy selected for energy saving changes.
- Accumulated grease and dirt cleaned from condenser



Set point increased from -21°C to -16°C



Case study: Energy Savings





Simple Energy Saving Measures for Users (1)

- Minimise heat load
 - Ambient cooling for hot products (less heat to extract)
 - Reduce packaging (less to cool)
 - Fans and lights off (less heat inside unit)
 - Ensure door seals intact (less heat ingress)
- Efficient heat transfer
 - Reduce packaging (better 'coolth' transfer to food)
 - Wrap products (reduces moisture on evaporator)
 - Clean condenser (improves heat rejection to ambient)



Simple Energy Saving Measures for Users (2)

- 'Optimised' operation
 - Keep door closed as much as possible
 - Reduce fan speed when food close to air temperature
 - Thinner layers of products cool quicker (if airflow OK)
 - Load to prevent airflow short circuits
 - Set point no lower than necessary
- Environment
 - Site cabinets away from heat sources (cookers, direct sunlight, south facing walls, etc)



Conclusions

- Catering service cabinets are major user of energy with good potential for savings
- Relatively little data and few studies
- Performance is highly variable
- Substantial improvements can be effected at design stages (but purchase decisions based on capital cost can limit uptake)
- Simple user measures can make real improvements.



Thank you for listening

More information at:

http://www.grimsby.ac.uk/What-We-Offer/DEFRA-Energy/Catering/

Graham Purnell

purnellg@grimsby.ac.uk

01472 582400

Food Refrigeration and Process Engineering Research Centre (FRPERC) Grimsby Institute HSI Building, Origin Way, Europarc, Grimsby, N.E.Lincs DN37 9TZ

