Judith Evans, FRPERC, University of Bristol

Where can energy be saved examples from the food industry



Energy saving



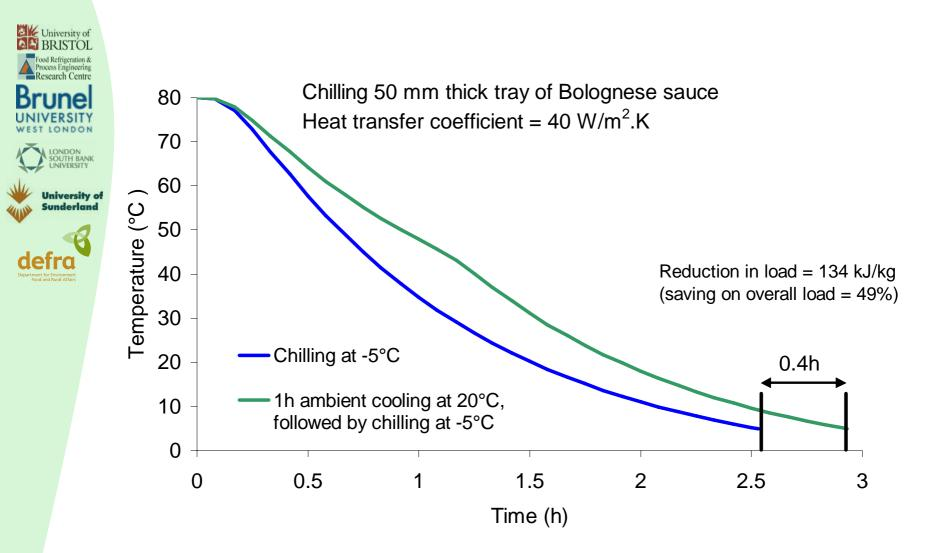
- Reduce heat loads from
 - Food
 - Room structure
- Optimisation/design of refrigeration system
- Operation of refrigeration system
- Choice of equipment
- Maintenance

Ambient cooling



- Many cooked products leave ovens, fryers, etc with surface temperatures over 80°C
- Ambient cooling can provide 60°C of 'free' heat extraction
- Reduces heat load on subsequent refrigeration systems
- Reduces defrost needs

Reduce heat load – ambient cooling



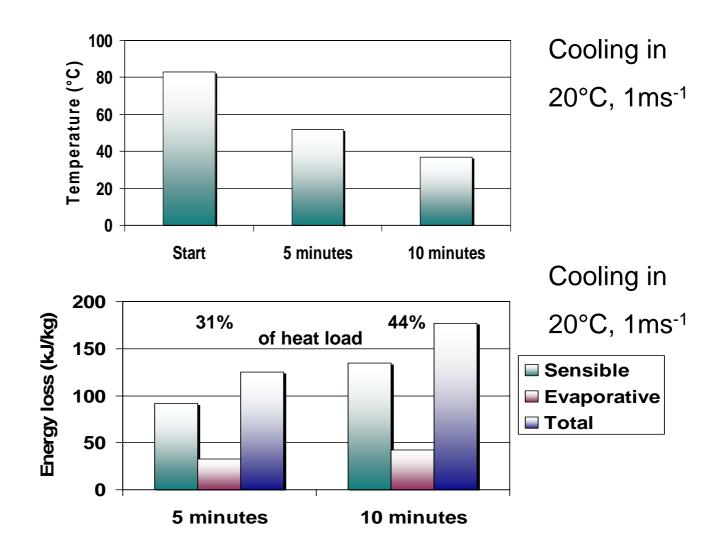
Fried potato products



- Hash browns emerge from fryer at 80°C
- Need to be frozen to -12°C before packaging
- Process rate 4.5 tones/hr
- Spiral freezer incapable of extracting initial heat load
- Initial moisture loss freezes on coils

Average temperature and energy loss of hash browns





5 minutes of ambient cooling



- Removes 562,500 kJ of heat energy from 4.5 tonnes of hash browns every hour
- Stops 60 kg per hour of water freezing on the coils
- Insignificant increase in total freezing time

Primary chilling

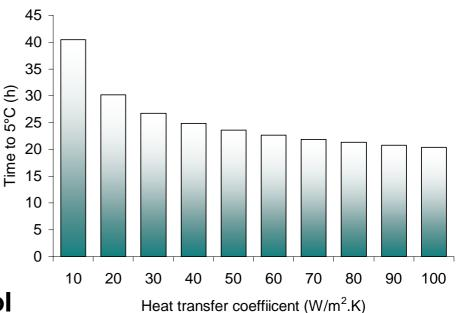


Sunderland

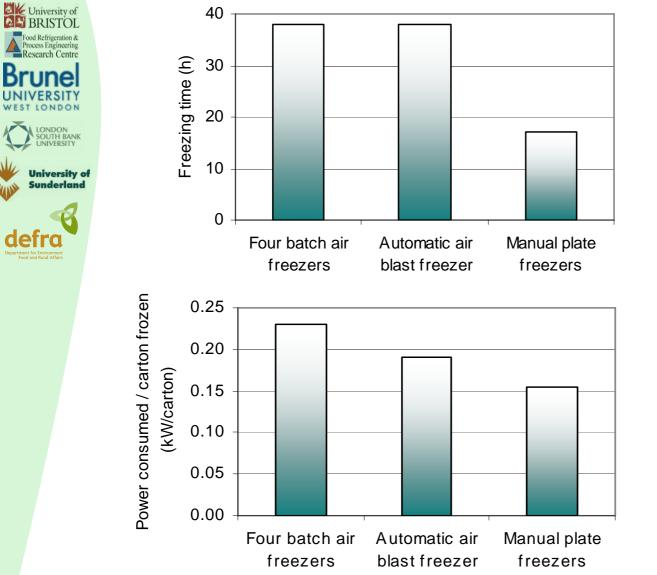
- SEC for beef carcass
 - Mean = 116 kJ kg⁻¹
 - Best = 70 kJ kg⁻¹

Reasons

- Wasted fan power
- Infiltration
- Poor air flow
- Poor process control
- Inefficient plant
- Transmission load



Choice of appropriate technology

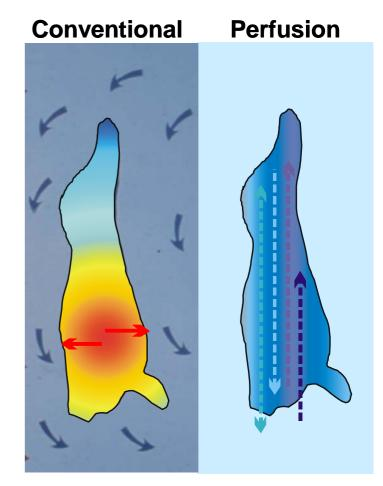


De Jong, R. S. Plate freezing technology and economics applied to the meat industry. Proceedings IRHACE Technology Conference, Paper 11 (1994).

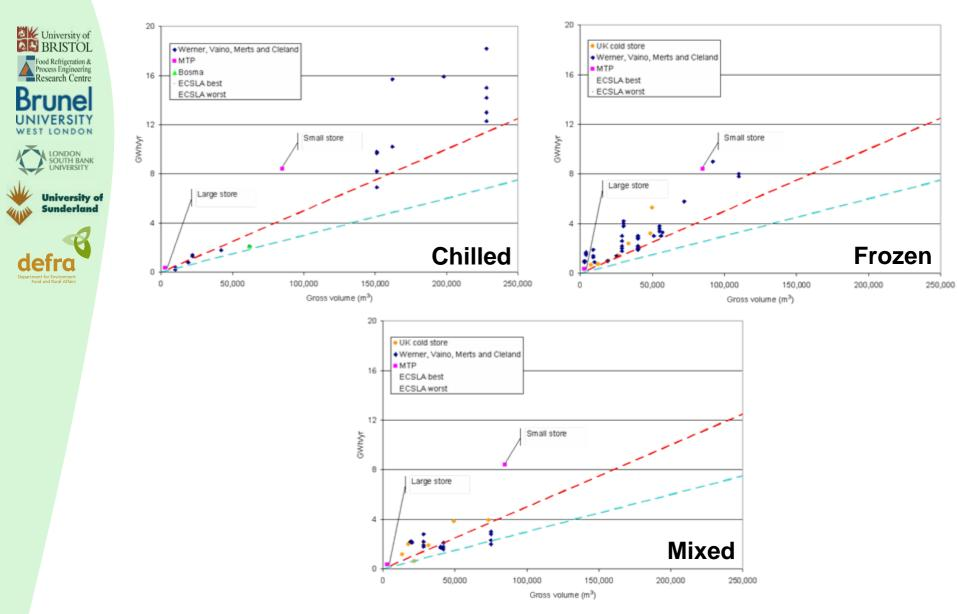
Perfusion

University of BRISTOL Process Engineering Research Centre Brunel UNIVERSITY VEST LONDON Sounderland University of Sunderland

- Conventional chilling based on convection (slow and limited by conduction)
- Circulation of cold fluid through vasculature of animal post slaughter
- Substantial reductions in chilling times
- Potential to revolutionise meat chilling



Cold stores



Cold stores - options to improve

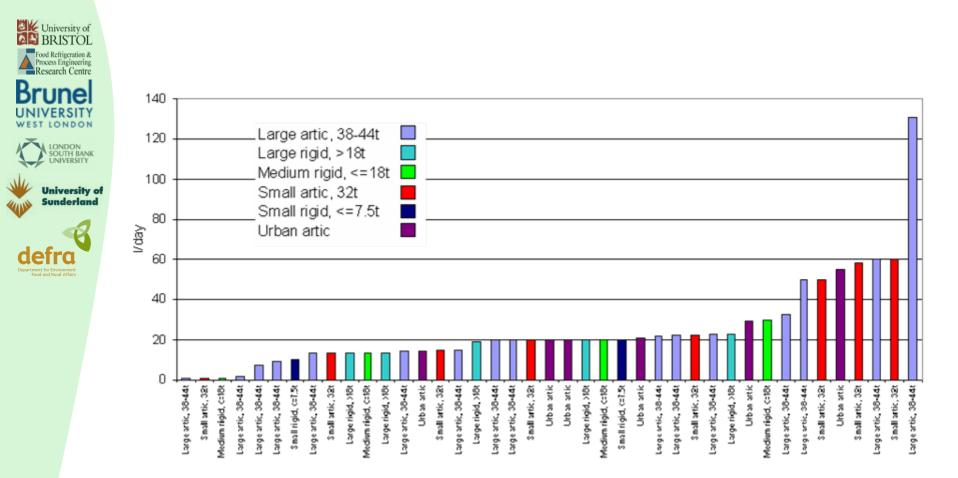


	Store 1 (F)	Store 2 (F)	Store 3 (F/C)
Size (m ³)	12,399	7,347	19,659
	kWh/m³/yr		
Current	59	91	52
Pedestrian doors	53	85	50
Rapid rolls doors/improved strip curtains	52	82	49
Defrost optimisation	58	91	49
Off-cycle defrost			51
Separate entrance to store	51		
Automatic closing door	57		
Preventing door being jammed open		88	
Suction liquid heat exchangers	56		44
Liquid pressure amplification	49		38
Evaporative condensers	58	56	
Low pressure receiver (lpr)	40		32
Improve insulation on walls to 10"	51	86	46
Reduce the speed and off load compressor			50
Potential saving from best technology	>32%	>38%	>38%
Potential achievable by updating current	>14%	>10%	>15%

Best mixed = $27 \text{ kWh/m}^3/\text{yr}$ (best savings = $32 \text{ kWh/m}^3/\text{yr}$)

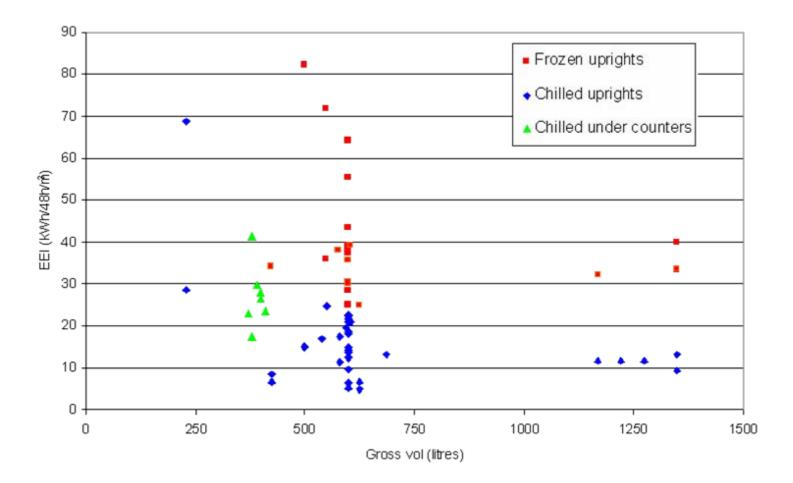
Best freezer = 48 kWh/m³/yr (best savings = 40/56 kWh/m³/yr)

Transport



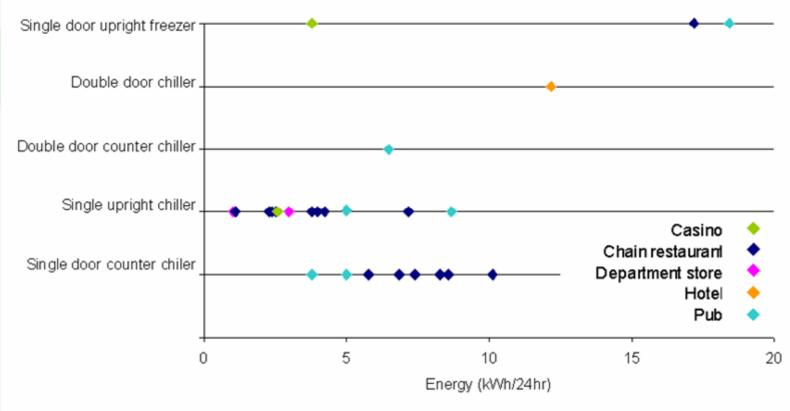
Commercial service cabinets



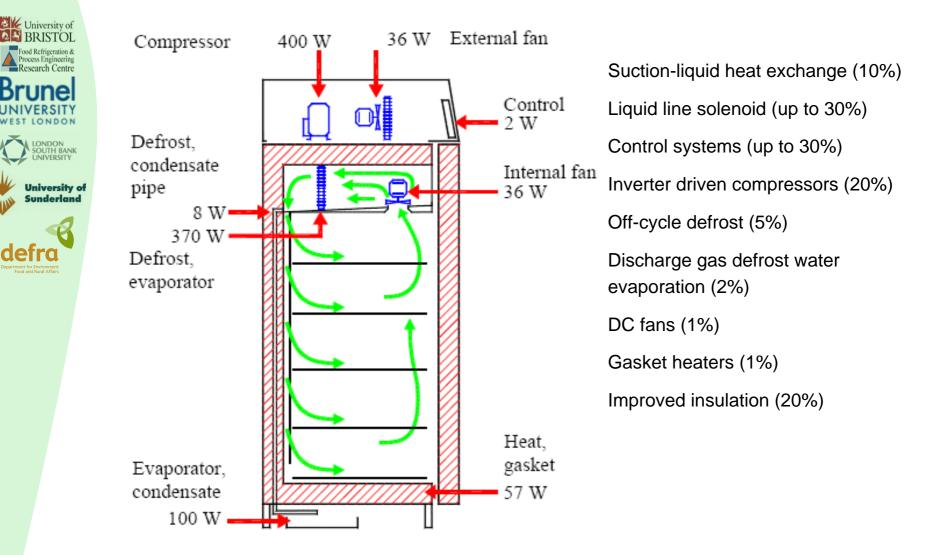


Performance in use

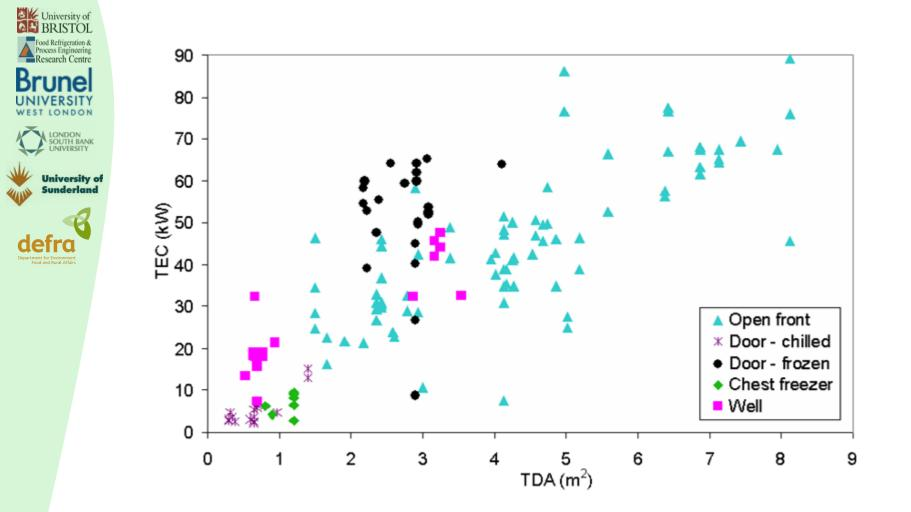




Options to improve



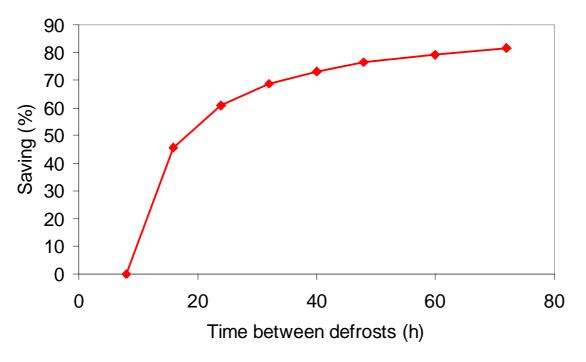
Retail display cabinets



Defrosting



- Defrost optimisation (frozen well)
- Defrost energy = actual energy + overhead (85%)
- Supermarket with 40 cabinets, 56 880 kWh/yr (saving of 24.5 tonnes of CO₂)



Lawrence, M and Evans JA. Reducing the number of defrosts safely. International Journal of Refrigeration 31 (2008) 107 – 112.

Summary



- Large potential to improve what is already in place
- Potential to upgrade current plant
- Potential to select most efficient equipment
- Identifying improvements not always simple or easy for end users
- Data to justify investment in savings not always available
- How can we help move this process forwards?